HO - HH Issues Brief COVID-19 - 10062023 - Page 1 of 2

healthyhorns issues brief COVID-19

Direct Impact of COVID-19

Diagnosis and Severity

15.5% reported that they were diagnosed with COVID-19

30.2% experienced 4+ weeks of symptoms after diagnosis

Vaccination Status

1.5% partially vaccinated[†]
0.9% plan to get vaccinated
2.1% will only get vaccinated if required
1.6% will not get vaccinated

COVID-19

Symptom

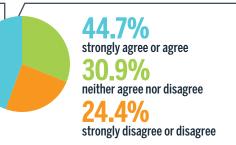
Severity

- * Had received both doses of the original, two-dose formulation (or one dose of single-dose vaccine) released in late 2020 at the time of their survey response.
- + Had received one dose of the original, two-dose formulation released in late 2020 at the time of their survey response.

Campus Life

fully vaccinated*

I believe that my campus has done enough to protect students from COVID-19.



I follow my campus policies related to COVID-19.

91.3% strongly agree or agree 4.4% neither agree nor disagree 1.9% strongly disagree or disagree

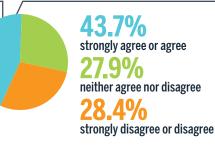
I believe that students are taking precautions to protect one another from COVID-19.

8.5% no symptoms

10.4% severe

51.9% mild

29.2% moderate

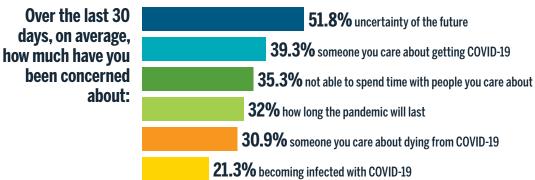


Data source is 2021 American College Health Association's National College Health Assessment (ACHA-NCHA III).

FIELD DATES: OCTOBER 24-NOVEMBER 21, 2021. Total of 682 respondents for a web survey among University of Texas at Austin students.

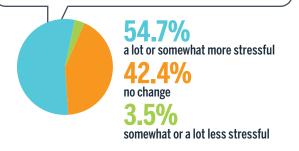
Mental Health Impacts of COVID-19

COVID-19 Concerns



Financial and Overall Stress

How has your current financial situation been affected by the pandemic?

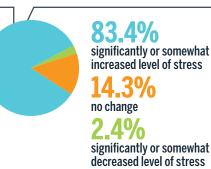


Challenges and Concerns

7.5% have experienced discriminatory or hostile behavior towards them based on their race or ethnicity.

44% have witnessed discriminatory or hostile behavior towards others based on their race or ethnicity.

How has your overall stress level been affected by the pandemic?



20.4% have experienced the death of a loved one, close family member or friend to COVID-19.



University Health Services Counseling and Mental Health Center Longhorn Wellness Center Division of Student Affairs Data source is 2021 American College Health Association's National College Health Assessment (ACHA-NCHA III).

FIELD DATES: OCTOBER 24-NOVEMBER 21, 2021. Total of 682 respondents for a web survey among University of Texas at Austin students.

